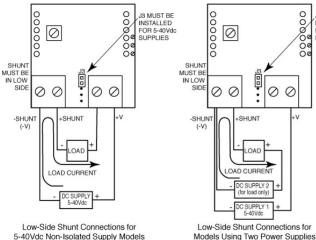
WIRING



Operation with 36 to 75Vdc Power: As shipped, all models rated operating supply range is -5 to +40Vdc. However, DLA20-DGA models can be user configured for 36 to 75Vdc operation by removing (opening) jumper J3. Also, all models - including those that have been modified for 36-75Vdc operation can only be connected in low-side, grounded-shunt applications.

J3 MUST BE

INSTALLED

FOR 5-40Vdc SUPPLIES

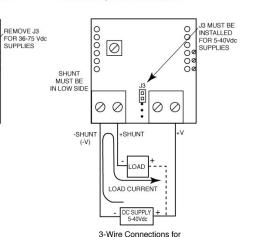
5-40Vdc Non-Isolated Supply Models

0

+SHUNT

LOAD CURRENT

DC SUPPLY 36-75Vdc



5-40Vdc Powered Models

Low-Side Shunt Connections for Models Modified for 36-75Vdc Non-Isolated Power

PANEL INSTALLATION

000000

0

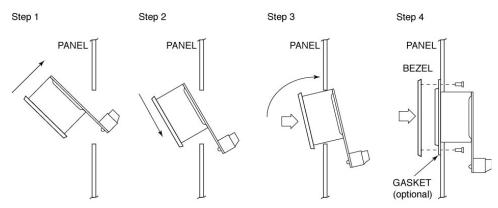
SHUNT MUST BE

IN LOW

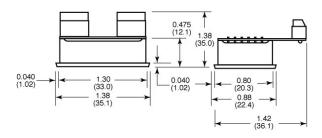
-SHUNT

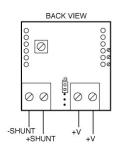
(-V)

0

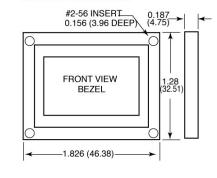


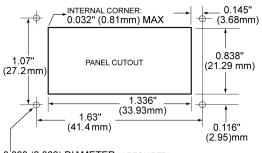
DIMENSIONS





BEZEL INSTALLATION AND RECOMMENDED DRILL AND PANEL CUTOUT





0.093 (2.362) **DIAMETER** (4 REQUIRED) ONLY WHEN USING BEZEL ASSEMBLY

IS-061 Rev. 2J17